

### **PRODUCT SPECIFICATION SHEET**

CUSTOMER:	
CUSTOMER MODEL NO.:	
COOLTRON MODEL NO.:	FBD6015B12W13-81-2RX
DESCRIPTION:	DC Blower, 60x60x15mm, 12VDC,
	5500RPM, Dual Ball Bearing
	Auto Restart, IP54, No Connector
EDITION:	V1.01
ISSUE DATE:	2/13/2014

Products will meet the specifications stated on this data sheet for all future production orders unless a revision has been approved by both parties.

**COOLTRON** Industrial Supply, Inc.

275 Paseo Tesoro, Walnut, CA 91789 Tel: 909-598-6033 Fax: 909-598-6043 www.cooltron.com

Total: 6 Pages

## **COLTRON** Industrial Supply, Inc.

275 Paseo Tesoro, Walnut, CA 91789 Tel: 909-598-6033 Fax: 909-598-6043 www.cooltron.com

### Standards and Specifications of Model: FBD6015B12W13-81-2RX (Auto Restart + IP54)



#### A. General Specification

Item		Specification / Standard / Condition			
01	Outline Dimension	60 x 60 x 15 mm			
02	Bearing	Dual Ball Bearing			
03	Rated Voltage	DC 12	V		
04	Operating Voltage	DC 6.0	V ~ DC 13.8	V	
05	Starting Voltage	DC 6.0	V		
06	Rated Current (Max.)	0.50	А	1. 25°C,	
07	Actual Current	0.39	A	2. 65% RH	
08	Power Consumption	4.68	W (Max. 6.0W)		
09	Rated Speed	5,500	R.P.M. ± 10%	<ol> <li>Free Air</li> <li>Rated Voltage</li> <li>25°C, 65% RH</li> <li>After 10 Min. Rotating.</li> </ol>	
10	Maximum Airflow	6.90	CFM	1. Rated Voltage 2. AMCA Standard	
11	Maximum Static Pressure	27.40	mm-H₂O	3. Rated Speed	
12	Noise Level	41.30	dB (A)	<ol> <li>Rated Voltage</li> <li>Measured in a Non-Echo Chamber</li> <li>CNS 8753 Standard</li> <li>ISO 3744 Test Condition</li> </ol>	
13	Life Expectancy	80,000	Hrs. at 40°C	1. L10 at Conf. Level 90%, 2. Rated Voltage	
14	Net Weight	28	Gram		
15	Number of Blade		Blades		
16	Number of Pole	4	Poles		
17	Rotating Direction	Counter-Clockwise Looking at Rotor Side		Looking at Rotor Side	
18	Plastic Material: Housing, Blade	Housing: Plastic UL 94V-0 P.B.T. Blade: Plastic UL 94V-0 P.B.T.			
19	Lead Wire	UL Type #26 AWG Red: (+) Black: (-)		Red: (+) Black: (-)	
20	Connector	Without			
21	Special Function	Auto Restar	t, IP54		

#### **B.** Electrical Specification

	ltem	Specification / Condition	
		$\checkmark$	Safety Condition
01	Locked Rotor Protection	$\checkmark$	<ul><li>a. Auto power off after locked at rated voltage for 1 sec.</li><li>b. After auto power off, circuit attempt to restart in 2-6 sec.</li></ul>
02	Polarity Protection	$\checkmark$	<ul><li>a. Circuit is protected when VCC &amp; GND are exchanged,</li><li>b. The circuit won't be burned within 5 seconds.</li></ul>
03	Insulation Resistance	$\checkmark$	10 m.Ohm / between unshielded wire and frame at 500 VDC/min.
04	Dielectric Strength	$\checkmark$	5 mA Maximum. / Measured between lead wire (+) and frame at 500 VAC/min.

## **COOLTRON** Industrial Supply, Inc.

275 Paseo Tesoro, Walnut, CA 91789 Tel: 909-598-6033 Fax: 909-598-6043 www.cooltron.com


#### C. Environmental Specification **Specification / Condition** ltem Temperature: -20°C ~ + 70°C 01 **Operating Condition** Humidity: $15\% \sim 90\%$ RH Temperature: $-40^{\circ}C \sim + 85^{\circ}C$ 02 Storage Temperature Humidity: <u>15% ~ 90% RH</u> Test of high & low Test Circulation at -10°C & 70°C two times per 4 hours 03 Temperature Packing condition: X, Y, Z 3 directions, 1.1G load vibration test 04 **Packing Vibration Test** for 30 min. 05 Packing Shock Proof Test 1 corner, 3 edges, 6 faces natural drop from 60cm high, packed

#### D. Safety Approvals

		 6 - 603	and a
Safety Approval	File No.		
CE	TB10088262		
UL	E194726		
CUL	E194726		
TUV	B 11 07 57907		

#### E. Label Marking

#### 01: Fan Label Marking



(1)	Safety Approval
(2)	Model Number & Appendix Code
(3)	Rated Voltage
(4)	Power Consumption
(5)	Bearing Type
(6)	Location

02: RoHS Label Marking:

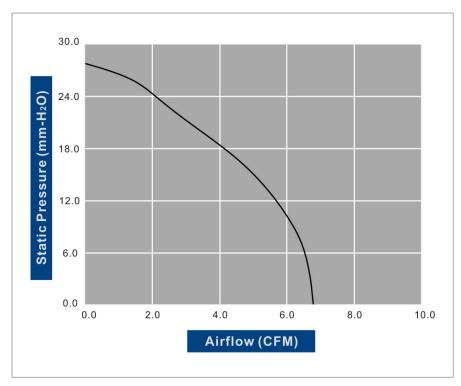
Rohs XXXX

Label	Location
RoHS & Date Code	Fan Outlet Frame

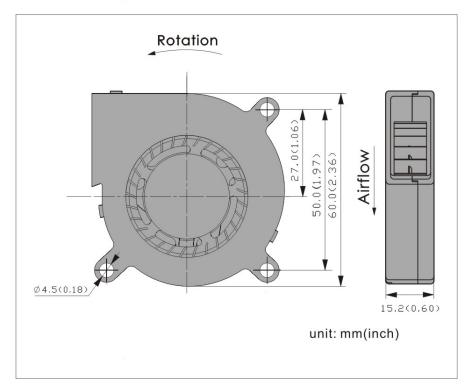
## 275 Paseo Tesoro, Walnut, CA 91789 Tel: 909-598-6033 Fax: 909-598-6043 www.c

www.cooltron.com

#### F. Air Flow Performance Curve



#### G. Model Drawing



# 275 Paseo Tesoro, Walnut, CA 91789 Tel: 909-598-6033 Fax: 909-598-6043 www.c

www.cooltron.com

#### H. Fan Photos







## FBD6015-81

275 Paseo Tesoro, Walnut, CA 91789 Tel: 909-598-6033 Fax: 909-598-6043 www.cooltron.com

#### **REMARKS**

- 1. COOLTRON will not assume responsibility for the performance of the products if the application conditions fall outside the parameters stated forth in this specification.
- 2. A written request should be submitted to COOLTRON prior to approval if abnormality and deviation from this specification is required.
- 3. Please be cautious when fan is being exercised or handled. Damages may be resulted when apply pressure to the impeller or hold the fan by the lead wires or drop the fans to the production platform.
- 4. With exception of suitability of some particular designs, any failure and problems regarding safety of the product caused by the introduction of powder, droplets of water or encroachment of insert in the hub are not guaranteed.
- 5. All general specifications and quality values are measured under condition of free air and fan vertical set up. COOLTRON highly suggests practicing a test when fan apply to a special application.
- 6. COOLTRON fans are not suitable to be used in an environment that contains aggressive or corrosive fluids.
- 7. Always ensure that fans are stored according to the storage temperatures specified. Do not store in an environment with a high humidity level. If the fans were stored for longer than 6 months, it is highly recommended to apply functional testing before shipping.
- 8. Except for the feature of the Lock Rotor Protection specifically stated, this feature is not applied to all fans. COOLTRON highly suggests not to stop the impellers of the working fans such interruption will cause adverse effect.
- 9. During installation, please be cautious. COOLTRON is not responsible for any excess resonance, vibration and subsequent noise caused by incorrect mounting of fans.
- 10. During testing it is important to consider safety at all times. A suitable guard should be fitted to the fan to prevent personal injury.
- 11. All test environments are conducted under the condition of relative (ambient) temperature and humidity at 25°C, 65%RH. The test result stated above is effective only for unique fan performance.
- 12. The above conditions are examples of extreme application. However they are very important and should receive top priority.